


## Inventory list









## **GENERAL SPECIFICATIONS**

13,88 m	<i>45'6"</i>
12,17 m	39'11"
4,25 m	13'11"
4,25 m	13'11"
10 870 kg	23,957 lbs
3,86 m	12'8"
7,76 m	25'6"
1,05 m	3'5"
1 400 I	370 US Gal
640 I	169 US Gal
120 I	32 US Gal
2 x 300 HP	2 x 300 HP
	12,17 m 4,25 m 4,25 m 10 870 kg 3,86 m 7,76 m 1,05 m 1 400 l 640 l 120 l

\* (with aft swimming platform + Anchor in position)

\*\* (with mast folded)

\*\*\* (with mast in position)

#### ARCHITECT / DESIGNERS

- Naval Architect: M. JOUBERT & B. NIVELT -BENETEAU POWER
- Design: P. FRUTSCHI

#### EC CERTIFICATE

- Category B: 12 persons
- Category C: 14 persons



## STANDARD EQUIPMENT

## CONSTRUCTION

## HULL

- Composition:
- · Sandwich (Polyester resin Glass fiber / Balsa core)
- White gel coat
- · Structural hull counter moulding in monolithic laminate (Polyester resin - Glass fiber)

Profile:

· Semi-floating hull

## DECK

- Composition:
- Sandwich (Polyester resin Glass fiber / Balsa core)
- Structural counter moulding in monolithic laminate (Polyester resin - Glass fiber)
- · White gel coat
- · Diamond tip type non-slip covering
- · Stainless steel guard sheer rail on hull

## DECK EQUIPMENT

- · Teak bulwarks
- · Gangway door to starboard
- **MOORING LINES MOORING**
- · Stainless steel bow fitting
- · Stainless steel anchor platform
- · Stainless steel bow guard
- 1000 W Vertical electrical windlass, upwards/downwards movement and remote control from windlass, wheelhouse and flybridge
- 6 Aluminium mooring cleats (L 400mm / 15 3/1)
- · Stainless steel gunwale guards
- · 2 Stainless steel fairleads to aft of cockpit
- · 2 Self-draining compartments with teak-slatted hatch covers

#### SAFETY ON DECK

- · Stainless steel pulpit, open and surrounding cockpit up to steps
- · 1 Leather sheathed stainless steel handrail in cockpit
- deckhead 1 Stainless steel handrail at entrance to port side deck

#### COCKPIT

- · Self-bailing cockpit
- Teak gunwales
- · 2 Lockers in cockpit bottom gas piston assisted and lockable
- · Gas bottle integrated into staircase
- · Cockpit shower hot / Cold water
- · Cockpit access door
- · Bathing platform with natural teak overlay and stainless steel rubbing strake (3,41 x 1,00 m / 11'2" x 3'3")
- · Ergonomic bathing ladder with hand holds in the bathing platform
- 1 Access door to starboard side deck from cockpit with grey tinted port

# Swift Trawler 44

## Inventory list

## FLY BRIDGE

- · Flybridge self-bailing
- · Stainless steel staircase and access ramp to flybridge with teak treads
- · Grey tinted windscreen in PMMA
- · Access via PMMA hatch
- · Stainless steel pulpit surrounding aft of flybridge
- · White lacquered swing mast, Navigation light mounting, Radar, Aerials and deck spotlight
- Central steering console
- · Control panel including: Electrical engine controls, Electric windlass control, Thruster and Flaps
- · Gauges indicators
- · Tiller angle indicator
- · Space for navigation electronics
- · Steering wheel stainless steel
- · Steering compass
- Hydraulic steering
- Fog horn
- 12 V socket
- 1 Adjustable pilot seat Upholstery Twin colored Diamante Storm & Snow PVC
- · 1 Adjustable co-driver's seat to port Twin colored Diamante Storm & Snow PVC
- · Flybridge saloon to port consisting of L-shaped bench seat with integral lockers, removable teak table and upholsteryTwin colored Diamante Storm & Snow PVC
- · GRP unit with sink, handrail and stowage
- · Space for life raft with stainless steel fixing bolt plates

#### INTERIOR

- Woodwork Alpi Mahogany
- · Parquet type laminated floors
- Taupe Cushions

## SALOON

- Headroom: 1,98 m / 6'6"
- · Sofa convertible to double berth
- · Dividing rail and curtains for berth
- Stool
- · 2 Folding arm chairs
- · Semi-folding, adjustable height, varnished wood saloon table
- Storage cupboards
- Shelving
- 3 leaved aft window door with black lacquered aluminium frame
- 1 Leather covered handrail on deckhead

## GALLEY

Headroom: 1,98 m / 6'6"

- U-shaped galley with opening window Includes:
  \* Corian <sup>®</sup> Sagebrush countertopwith sink cover

  - 2 Stainless steel sinks with cold/hot water mixer taps under pressure
  - Gas oven
  - 3-burner hob and oven with protective glass cover
  - \* 130 L front opening fridge (12 V)
  - Cutlery drawer
  - Stowage and drawers
  - Bin



#### STEERING STATION

- Clear glass windscreen with aluminium frames black lacquered
- · Anti-reflective coating
- 3 Synchronised windscreen wipers
- Windscreen washer
- Demister
- Side windows with black lacquered frames fitted with thin wood strip blinds
- Instrument panel with wide space for fitting navigation electronics
- Engine dials: Revolution counter, Fuel gauge, Warnings, Tiller angle indicator, Flap indicators
- Control: Electric windlass, Bow thruster, Navigation lights, Electric windscreen wipers and fog horns, Electric dual engine controls
- Steering wheel
- Steering compass
- 12 V socket
- CD / MP3, USB, IPOD player with USB, IPOD<sup>®</sup> speakers in wheelhouse and 2 speakers in cockpit Remote control
- Two-seater pilot and copilot bench PVC Nuance Coffee bean upholstery
- · Removable floor step
- · Sliding side door with direct access to catwalk
- 1 Leather covered handrail on deckhead

#### **OWNER CABIN (FORWARD)**

## Headroom: 1,92 m / 6'4"

- Double berth (2,06 x 1,60 m / 6'9" x 5'3")
- Marine mattress
- Storage under berth
- · Stowage on both sides of berth
- Mirror
- 2 Hanging cupboards with lighting
- 1 Opening deck hatch with fitted mosquito net
- · 2 Opening hull portholes with blackout curtains

#### **HEAD (STARBOARD - FORWARD)**

Headroom: 1,98 m / 6'6"

- Mirror with back lighting
- Cupboard
- Open stowage locker
- 1 Opening deck hatch with fitted mosquito net
- Inset resin basin

Separate shower compartment with fold-down seat over WC

- · Quiet flush electric toilet
- Stowage

#### **GUEST CABINS (PORT SIDE)**

Headroom: 1,98 m / 6'6"

- Double berth (1,96 x 1,45 m / 6'5" x 4'9")
- Marine mattress
- 4 Drawers
- Cupboards
- Storage under berth
- · 2 Opening hull portholes with blackout curtains

#### HEAD (STARBOARD - AFT)

- Headroom: 1,98 m / 6'6"
- · Mirror with back lighting
- Cupboard
- 2 opening portholes
- Quiet flush electric toilet
- Inset resin basin
- Mixer tap
- Shower

#### ENGINE

- Shaft line propulsion
- Four-blade propellers
- Dual engine Volvo D4 300 HP / HP (2 x 221 Kw)
- Fuel filters with sediment reservoir
- Sea water filters
- Engine room soundproofed with high density foam 40mm thick
- Air intakes for engine space cooling on the hull sides
- 2 Extinguishers
- Stainless steel fuel tank deck fillers
- 2 Aluminium fuel tanks (Capacity = 2 x 700 l / 2 x 185 US Gal) inter-connected and pre-fitted for FPS (Fuel Polishing System) connection system

#### Steering system:

- 2 Bronze underhung rudders
- Hydraulic steering
- Electric trim tabs
- Bow thruster Quick BTQ 185 85 12

## ELECTRICITY\_

- Electrical panel 12 V / 220 V
- 220 V shore power
- 8 220 V Sockets (2 in lounge, 2 in the galley, 1 in owner's cabin, 1 in guest cabin, 1 in forward washroom, 1 in aft washroom), + 2 for TV (Saloon + Owner cabin)
- 2 12V 140Ah service batteries
- 4 12V 50Ah engine start batteries
- 2 12V 50Ah bow thruster batteries
- 2 Battery chargers 25 Ah
- 2 12 V Sockets
- Outside and inside lighting LED (Overhead lights, Reading lights)
- Outside lighting (Navigation lights, Mooring light with stainless steel mountings)

#### PLUMBING

- 1 Manual bilge pump (Cockpit)
- 2 Electric bilge pumps 1 of which automatic
- Water pump for pressurising hot/cold water system
- 42 L / 11 US Gal water heater working off engine exchanger and 220 V
- Stainless steel water tank filler
- 2 Roto moulded water tanks (2 x 320 I / 2 x 85 US Gal)
- · Drainage outlet for black water holding tank
- Sewage tank 120 I / 32 US Gal

## Inventory list



## Inventory list

## TRIM LEVEL

	AVANTAGE	ELEGANCE
37 L refrigerator On the Work top (Galley)	-	•
White lacquered aluminium loading boom (electrical)	-	•
Deck searchlight	-	-
Waterproof loudspeakers on flying bridge		•
RAYMARINE <sup>®</sup> P70R autopilot in wheelhouse and repeater on flybridge		•
Multifunction screen: GPS, Chart plotter, RAYMARINE <sup>®</sup> e127 digital sounder in wheelhouse + e95 on flying bridge	-	-
Pump for deck washing		•
Shore freshwater supply		•
Refrigerated icebox on Flying bridge (40 I)		-
Single lever control + VOLVO <sup>®</sup> Onboard computer		•
12-220 V, 2 KVA converter		•

## **OPTIONS**

#### PACKS\_

#### PACK ELECTRONIC D

- HD Digital radar 4 Kw
- Receiver AIS 650 RAYMARINE<sup>®</sup> + VHF 260E

#### SOUND PACK

- · Bose acoustimass speakers in saloon
- · Speakers Bose acoustimass in master cabin
- Watertight Bose speakers on Flybridge

## **OTHER OPTIONS**

## **OPTIONS / EXTERIOR**

- · Outside wheelhouse curtains Sunworker White
- Flybridge covers (Deck forward, Bench seat, console) White
- Outside protections: Dune or Silver
  - \* Aft cockpit closing
  - \* Flybridge bimini
  - \* Dodger
- Exterior upholstery: PVC Diamante Storm, Bi-Color PVC Diamante Storm/Snow, Bi-color PVC Diamante Honey/ Expresso
  - \* L-shaped cockpit bench seat
  - \* sunbathing mattress
- \* Flybridge upholstery (Bench seats + 2 Seats)
- Cockpit + Teak-slatted starboard sidedeck
- Deck forward + Teak-slatted port sidedeck
- Teak-slatted flybridge helm station
- Loud speakers BOSE, Fly (In place of standard)
- Screen Raymarine<sup>®</sup> e125 replacing e95
- Aft camera
- Thermal imaging camera
- Windvane anemometer
- Big foldable table on fly

#### WATER SYSTEM

• Water maker 60 l/h / 16 US Gal/hour

#### ELECTRICITY

- 9,5 KVA Generator 220 V / 50 Hz + COCOON
- Inverter 2 KVA 12-220 V
- Pre-wiring for satellite TV reception

#### INTERIOR LAYOUT

- Mosquito nets Sliding wheelhouse side door + Aft window door
- Mosquito nets on round portholes
- Washing machine predisposal
- Washing machine
- Microwave oven and grill, which can be built in 220 V (as replacement for gas oven)
- 6-person china crockery set
- Fly grill 220 V, 60 Hz
- Ice maker 220 V
- · Ceramic hob 2 burners (replacing gas stove)
- 220 V Dishwasher 6 persons
- Forced air heating fuel
- 220v air conditioning, 32 000 BTU (16 000 BTU Saloon, 8 000 BTU Forward cabin, 8 000 BTU mid Cabin)
- 220v air conditioning, 40 000 BTU (24 000 BTU Saloon, 8 000 BTU Forward cabin, 8 000 BTU mid Cabin)
- Pre-ordered 220 V air-conditioning
- Carpet Corail (2 cabins + Passageway)
- · Carpet in wheelhouse
- TV LED 23" + Player DVD Fusion<sup>®</sup> + MP3 Saloon
- TV LED 22" + Player DVD + MP3 Owner cabin
- Ultraleather Promessa Saloon upholstery, Leather or Fabrics
- Loud speakers BOSE, Saloon (In place of standard)
- Ajustable driver's seat
- · Slatted bed base in master cabin


#### **MISCELLANEOUS ITEMS**

- Complete mooring kit (Anchor CGR 20 kg, Chain 10 mm diameter (Length 32 m), Cable 18 mm diameter (Length 45 m), 4 Hawsers 16mm (Length 12 m) - 6 Fenders (230 mm diameter - Length 0,86 m))
- Stern thruster
- Hydraulic gangway (L = 2,30 m / 7'7")
- Grey "Perle" hull
- Steel blue hull

America/Export: Please note that electric power and appliances may be different and/ or not offered on standard or on option. They would be adapted locally by your dealer.



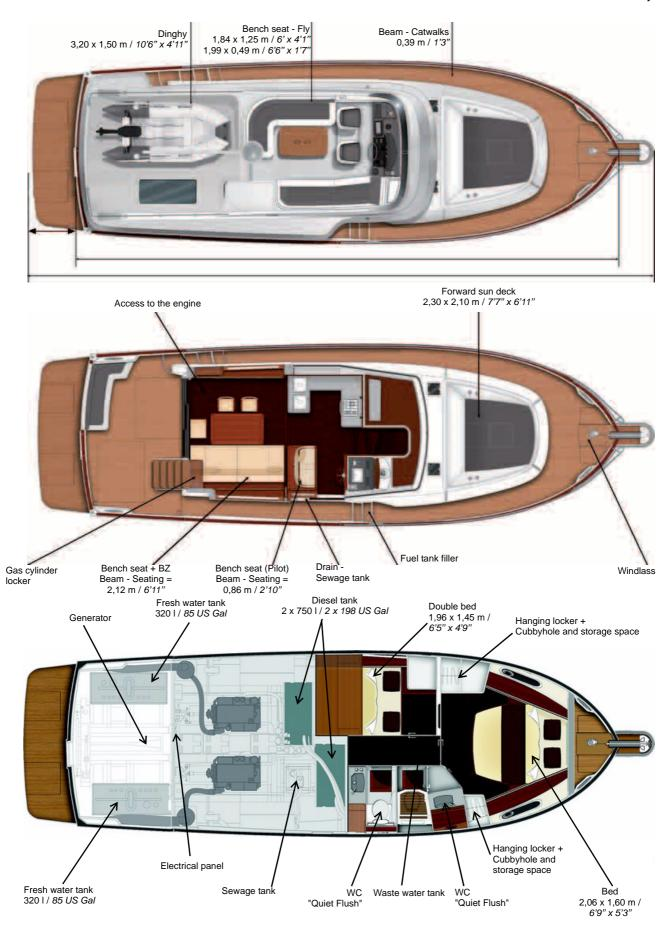
Inventory list







Inventory list



BENETEAU - ZI des Mares - BP 66 - 85270 SAINT HILAIRE DE RIEZ - France. http://www.beneteau.com Head office: SPBI - BP 45 - 85170 DOMPIERRE SUR YON 16/07/2014 Code Beneteau 100132 (L) Eng Descriptions, illustrations, etc are provided only for your guidance. Our models may undergo some standard modifications or improvements without notice