# OCEANIS 37.1 E-BOOK







# BENETEAU

### 7th generation of Oceanis cruisers now complete!





#### Strong markers reinforced:

#### Easy

A standard dedicated to easy manoeuvring: standard mast, self-tacking jib, 1 winch on the coachroof.

#### Comfort

We have studied the well-being of everyone aboard in minute detail: natural light, sea views, long seating, storage space, good headroom, large lengthwise galley... for a unique experience on board

#### Spaces

The stepped hull creates a large living area, with an instantly noticeable feeling of space.

Large cockpit with room for everyone and a large swimming platform

Performance: the First Line version, standard mast, upgraded deck hardware, square-top mainsail: for greater sensations and fun at the helm

Carbon-free sailing with an electric engine especially for inland waterways

### Specifications



#### **GENERAL SPECIFICATIONS \***

- L.O.A:
- Hull length
- L.W.L.
- Beam
- Deep draft (Cast iron)
- Deep ballast weight
- Shallow draft (Cast iron)
- Shallow ballast weight
- Air draft (all masts), with aerial
- Light displacement
- Fuel capacity (standard)
- Fresh water capacity
- Engine power

#### **ARCHITECTS / DESIGNERS**

- Naval Architect:
- Outside & interior design:

#### EC CERTIFICATION \*

- Category A
- Category B
- Category C

11,93m 39'2" 10,99m 36'1" 10,83m 35'6" 3,92m 12'10" 2,10m 6'11" 1 800kg 3,967 lbs 1,63m 5'4" 1 970kg 4,342 lbs 16,60m 54'6" 6 864kg 15,128 lbs 130L 34 US Gal 355L 94 US Gal 40 HP 40 HP

Marc Lombard Nauta Design

- 8 people
- 10 people
- 10 people

#### STANDARD SAILS DIMENSIONS \*

- Classic mainsail (standard)
- Furling mainsail (Option)
- Self-tacking jib (standard)
- Furling genoa (110 %)
- Code 0
- Asymmetric spinnaker
- Classical mast
- I 13,51m 44'4'' - J 4,33m 14'2''
- P 13,75m 45'1"
- E 4,50m 14'9''
- Roller furling mast
- I 13,43m 44'1"
- J 4,33m 14'2''
- P 13,90m 45'7"
- E 4,80m 15'9''

#### PERFORMANCE SAILS

- Square top mainsail
- Genoa (on Flatdeck furler)

37,00m<sup>2</sup> 398 sq ft 31,00m<sup>2</sup> 333 sq ft 23,00m<sup>2</sup> 248 sq ft 30,00m<sup>2</sup> 323 sq ft 53,00m<sup>2</sup> 570 sq ft 95,00m<sup>2</sup> 1,022 sq ft

42,50m<sup>2</sup> 458 sq ft 31,00m<sup>2</sup> 334 sq ft

\* Provisional specifications, boat in process of certification.

E-BOOK



### An agile and seamlessly adaptable cruiser



Standard version with Comfort finish: Very easy to manoeuvre: 1 winch on the coachroof, self-tacking jib Very easy to maintain Great modularity to suit a wide range of programmes Upwind/downwind pack: winches, stemhead, genoa: greater sail area, ideal for cruising Deluxe cockpit table, Dolce 51 upholstery: a cockpit with everything you need to have a good time Aft cabin windows Side access gates Helm console Iro-Deck cockpit floor



### An easy sailing standard combined with a remarkable amount of space

**Relaxed family sailing with as little manoeuvring as possible**: standard mast with angled boom for easy sail storage, self-tacking jib for easy tacking, 1 single winch on the port side of the coachroof – cruising within everyone's reach!

This simplicity is combined with spacious accommodation that offers everyone a high level of comfort.

The steps along the entire length of the hull optimise the volume of the cockpit while emphasising the slender silhouette.

#### Spacious helm stations:

The elimination of the backstay frees up the helm station, and along with the 65cm-long lifting seats, result in visible improvements to comfort and ergonomics.

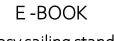
#### Large cockpit:

The 2 long bench seats, which are wider near the companionway, provide ample seating capacity, while the cockpit's great width makes moving around easy. A high platform closes off the cockpit at the stern, so that the space is well protected and safe.

A large access to the sea: thanks to the width of the cockpit and the lifting helm seats, you have a very wide passageway to the swim platform at anchor.

Its size is similar to the Oceanis 40.1, making it a real advantage!







### An Easy sailing standard





E-BOOK



### An agile and seamlessly adaptable cruiser

#### **Customised comfort:**

Cockpit upholstery, sprayhood, bimini, deluxe cockpit table, side access gates, extra hatches for the aft cabins, Iro-deck cockpit floor, etc. The cruiser can be transformed to cater to the preferences and requirements of each individual user.

#### **Customised sail plan:**

2 different packs are available to improve speed and sensations at the helm and to satisfy customer expectations: Upwind/Downwind Pack and First Line Pack.

Both have 3 extra winches, 2 of which are close to the helm station, as well as a stemhead to add headsails ideal for light air.

In terms of sail area, the self-tacking jib has been replaced by a genoa with the Upwind/Downwind pack (+ 7 m<sup>2</sup> sail area).

With the First Line pack, the sails are optional and the cut of the square-top mainsail as well as the flatdeck furling genoa deliver an upwind sail area of 73.50 m<sup>2</sup>, increasing the sail area by 13 m<sup>2</sup> compared to the standard version.

#### An electronic pack helm console:

For enhanced reading of the navigation display and a more comfortable helm position







### An agile and seamlessly adaptable cruiser



1 Winch manuel de manoeuvre sur le roof tribord H35.2 STA





An agile and seamlessly adaptable cruiser : the comfort options



E-BOOK



Alu First Line Pack : to make the most of the hull's potential



A deck hardware upgrade for the most demanding sailors.

With this upgrade, the boat can be fitted with Performance sails: 22.50% more surface area compared to the standard version.

ALU FIRST LINE PACK (In blue, the equipment that differentiates it from the other Rigging Packs)

Requires standard classical mast

! Boast supplied without sail - Performance sails optional

- Polyester bowsprit with integrated anchoring gear and bobstay
- Flatdeck genoa furler
- Additional jammers:
- 1 Single clutch, on starboard roof
- 2 Double jammers, in coaming (1 to port, 1 to starboard)
- Dyneema Performance running rigging

- Genoa sheet tracks on roof with traveller (pulls back the traveller on the self-trimming jib rail)
- Asymmetrical spinnaker rigging / Code 0
- German system (Dyneema core two-way mainsail sheet at the helm station)
- 1 Starboard manual (H35.2 STA) rigging winch + Cadet Grey halyard bag
- 2 Manual (H40.2 STA) genoa sheet winches + Aluminum "Speed Grip" winch handle + Winch handle box
- Performance hull decoration (Red sticker)

### To be combined with the Elvström Performance Sails Pack

Dacron C-breeze high tenacity :

```
Square-topped mainsail 42,50 m<sup>2</sup> / 458 sq / ft (full batten , 4 battens)
```

Genoa 31,00 m² / 334 sq / ft



E-BOOK

### **Raymarine Electronic Packs**



#### **Coastal Pack :**

- 1 i70s display, at port side helm station
- DST810 Sensor (Log, Speedometer, Temperature)
- Wind Sensor (Windvane, Anenometer)
- Windex Windvane




#### **Offshore Pack :**

- = Coastal Pack
- Starboard helmstation:
- 1 Steering console
- 17" Axiom + multi-function touchscreen
- 1 Console cover, Cadet Grey
- P70s autopilot + control (to port)
- Chart table: RAY73 VHF, AIS receiver function

BENETEAU



Large platform, fixed bathing ladder, intermediate step



Genoa tracks on the coachroof (Rigging pack)



E-BOOK



#### Iro-deck cockpit floor

### Lift-up helmsman seat



Companionway door





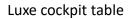
Anchor locker. Electric windlass (optional)



E-BOOK

### Available options

Dolce 51 cockpit upholstery



Cadet Grey cover for Luxe cockpit table











E-BOOK

Available options



Side openings

Electric winch on the port side

Additional opening portholes in the aft cabins











E-BOOK

### Some pictures of the available sails options

### First Line: Square-topped mainsail

Code 0

Lazy bag & Lazy jacks







E-BOOK



### Interiors: Spaces and Comfort







### Interiors: Spaces and Comfort



#### **Spaces and Comfort:**

A real feeling of space thanks to the hull shape, pushing the boundaries of the interior!

A very spacious starboard saloon seating 6 people faces a long galley to starboard.

Both the owner's and guests' cabins are comfortable, and the 3-cabin 2-shower room version even means that the owner can have an ensuite shower room, which is unusual on a cruiser this size.

On the 2-cabin version, you can opt for an extra-large shower cubicle in the starboard aft shower room.

Carefully studied ergonomics, a selection of upholstery, large berths, light, ventilation and headroom all contribute to a premium lifestyle on board!

A large storage locker at the bottom of the companionway is ideal for cruising.

Interiors with lots of advantages, enhanced by very harmonious surroundings crafted by Nauta Design.









### Interiors: saloon, galley



E-BOOK



### Interiors: saloon, galley

Numerous high shelves on both sides of the hull

**Optional porthole blinds** 

Beige padding upholsterys in saloon as standard

> Standard Neo 05 upholstery

Double berth option: mattress and small legs for the table

Large, bright, long kitchen with sea view

Head compartment access



E-BOOK

# BENETEAU

### Interiors: saloon, galley

Huge U-shaped saloon with standard central seat in the 3-cabin version (possibility of adding it as an option in the 2-cabin version)



Large long galley on starboard side







### Interiors: focus on galley



E-BOOK

### Interiors: focus on galley



















E-BOOK

### Interiors: chart table area



Large chart table: long top-opening (65cm / 2'2"), open shelves nearby



Huge storage at the bottom of the companionway



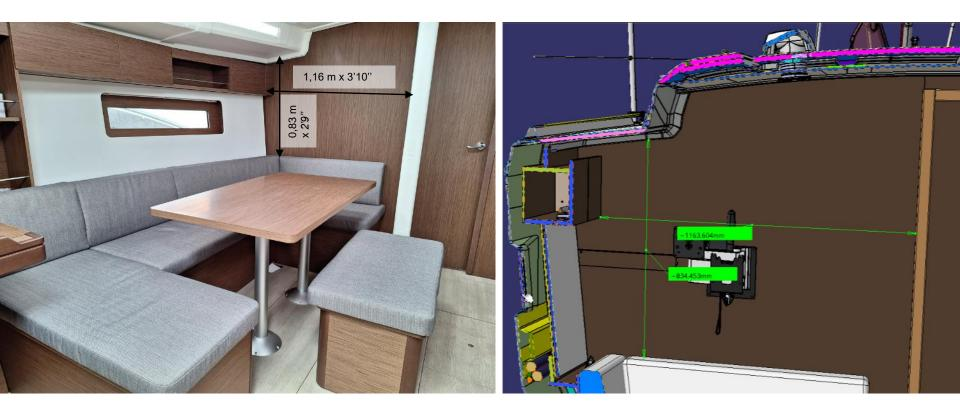


E-BOOK



### Interiors: TV pre-fitting in the saloon

Size and location:



E-BOOK

### Interiors: Owner's cabin



A large attractive space for the owner:

The cabin is bathed in natural light and very well ventilated with its 3 deck hatches.

BENETEAU

The large double bed offers a very good sleep: 2.07 m x 1.61 m x 0.90 m / 6'9'' x 5'3'' x 2'11''

2 hanging lockers on either side of the hull

Indirect lighting under the overhead shelves creating a very pleasant atmosphere

Bed head with open storage, direct lighting and USB socket for recharging mobile devices

Beige padded lining along the hull with a Comfort trim



#### Interiors: a premium owner's-cabin version



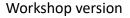
3-cabin version with 2 shower rooms with a very comfortable layout

BENETEAU

An ideal layout that preserves the owner's privacy

The hull design allows a private shower room to be integrated on the port side of the cabin without affecting the size of the double berth (2.10 m x 1.38 m / 6'11'' x 4'6').

The shower room has a washbasin, 1 wall unit with mirror, 1 mixer tap with shower attachment and a manual toilet. T10 deck hatch ventilation





Large shower option



### Interiors: Guest cabin(s)



Ideal for people who enjoy long cruises, it provides space for a workshop on the starboard side, easy to get to from the saloon, and a huge sail locker.

On the port side, the bed is now bigger offering a king-size berth (2.00 m x 1.82 m / 6'7'' x 6').

In this version, you can also choose a spacious shower space seamlessly integrated into the starboard aft washroom, instead of the standard workshop setup. The shower features a wooden seat for the same level of comfort as a Yacht. Removable rail for drying allweather gear



E-BOOK

### Interiors: Guest cabin(s)





#### 2 aft cabins version:

Workshop and sail locker replaced by a second aft starboard cabin

BENETEAU

These 2 symmetrical cabins provide comfortable sleeping quarters for guests:  $2.00 \times 1.50 \text{ m} / 6'7'' \times 4'11''$ 

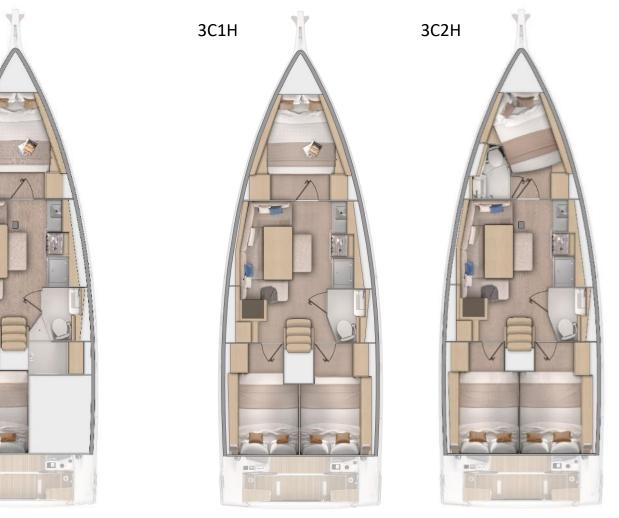
Indirect lighting, wardrobe, good headroom, guests are made to feel very welcome

# **Offered** layouts

E-BOOK







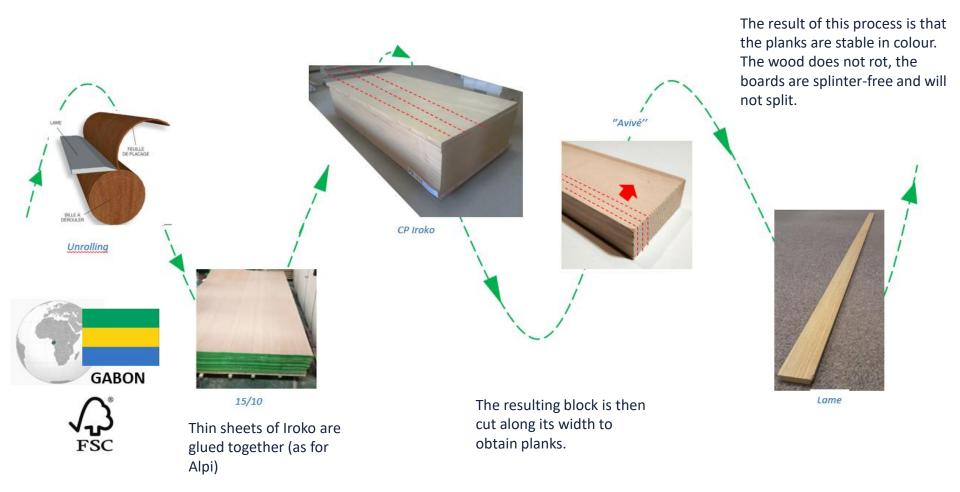
# Focus on Iro-Deck

Focus Iro-Deck: Glued-laminated Iroko deck cladding












Focus Iro-Deck



Shock resistance





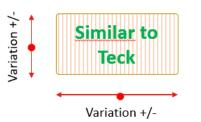
Stain resistance better than teak

Red wine Ethanol Fioul Motor Oil Coca Cola Acetone		
	Teak	Iroko
	Importante marking	Light Marking
Oil	Importante marking	Importante marking
Red wine	Light Marking	ОК
Coca Cola	ОК	ОК
Acetone	ОК	ОК
Ethanol	ОК	ОК

Humidity and temperature variations identical to teak

H° et T°

High-pressure cleaning: maintain a minimum distance of 15 cm



Weight similar to teak





# Focus Iro-Deck



#### Stain



## Focus Iro-Deck





#### Iro-Deck on Oceanis 37.1:

As standard on: Cockpit benches, aft platform, helm seats

As option : Cockpit floor

Reminder:

the wooden parts of the cockpit tables are made of Afzelia on all our models

# Ambiance



# INTERIOR AMBIANCE

# Wood & Floor

		37.1
Alpi	Walnut	✓
	White oak	✓
Planchers	Laminated Rovere Alévé	~
	Laminated brown oak (only with white oak)	✓

#### $\checkmark$ = standard $\checkmark$ = option



### STANDARD: Walnut alpi + Rovere Alévé floors





## OPTION: White oak alpi + Rovere Alévé floors





### OPTION: White oak alpi + Brown oak floors









### **INTERIOR AMBIANCE**

In

C

INTERIOR UPHOLSTERY		
		37.1
nterior upholstery	Néo 05	✓
	Marlin Weiss	✓
	Winner Silver 139	✓
overing on handrails	Cognac	~




Néo 05

Marlin Weiss



### PADDING UPHOLSTERY

		37.1
Saloon	Beige	✓
Cabins Included in Comfort trim level	Beige	~
Saloon & Cabins	Macadamia	✓





271

# OUTSIDE AMBIANCE

EXTERIOR UPHOLSTERY		
		37.1
Assises de cockpit	Dolce 51	

# HULL COLOR

		37.1
Hull color	White gel coat (RAL 9016) + hull decorated in metallic grey (3M50 58)	✓
	Pearl grey gel coat (RAL 7004) + hull decorated in white (Avery Dennison 800- 01 PC Off White)	✓

#### $\checkmark$ = standard $\checkmark$ = option









COVERS - EXTERIOR PROTECTIONS			
			37.1
Covers	Luxe cockpit table		✓
	Steering wheels	Cadet Grey	~
Protections	Spayhood		
	Bimini		
Lazy Bag		Natural	✓

# WOOD

		37.1
Cockpit benches - Platform		✓
Cockpit floor	Iro-Deck	✓


#### Cadet Grey



Iro-Deck



# Exterior dimensions





### Exterior dimensions



Standard cockpit table

### Luxe cockpit table

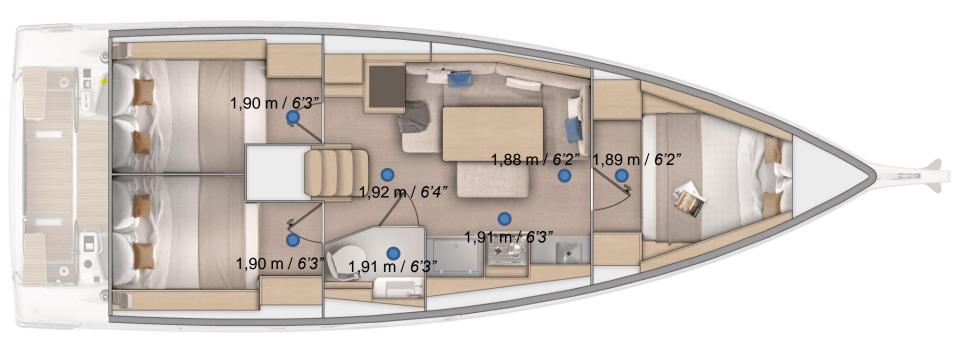


Interior dimensions & headrooms





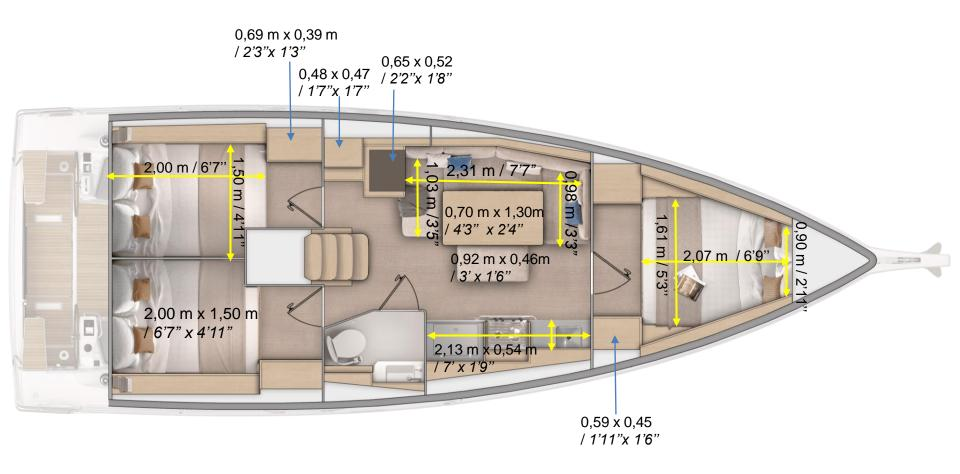
Headrooms







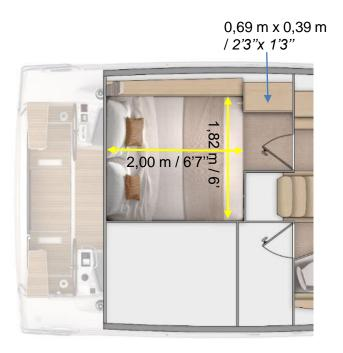
### Interior dimensions



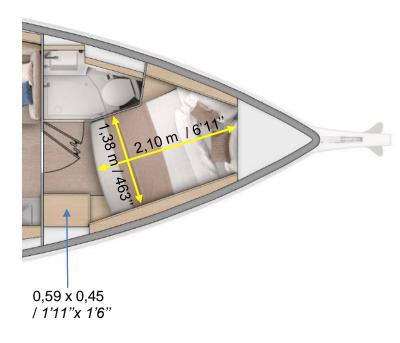




#### Port aft cabin in 2C1H version



Forward cabin in 3C2H version

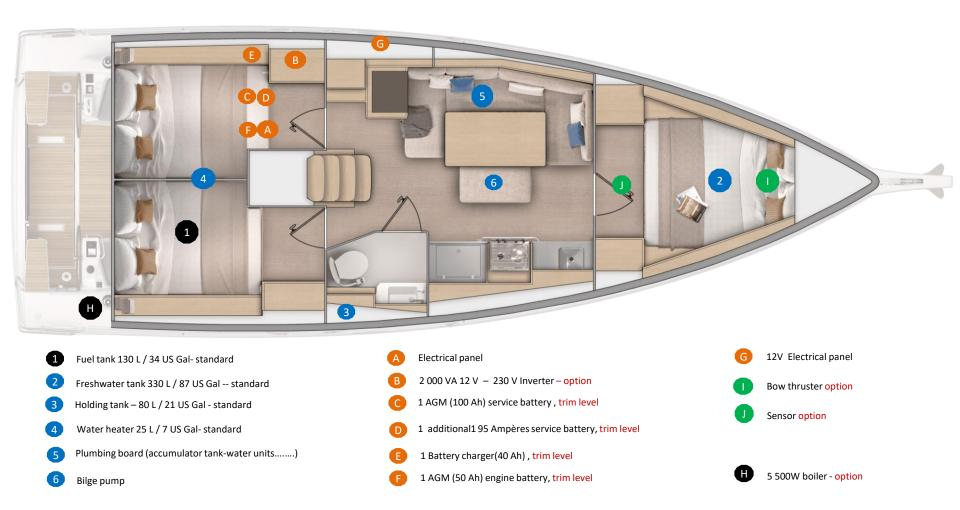


# Technical equipments location



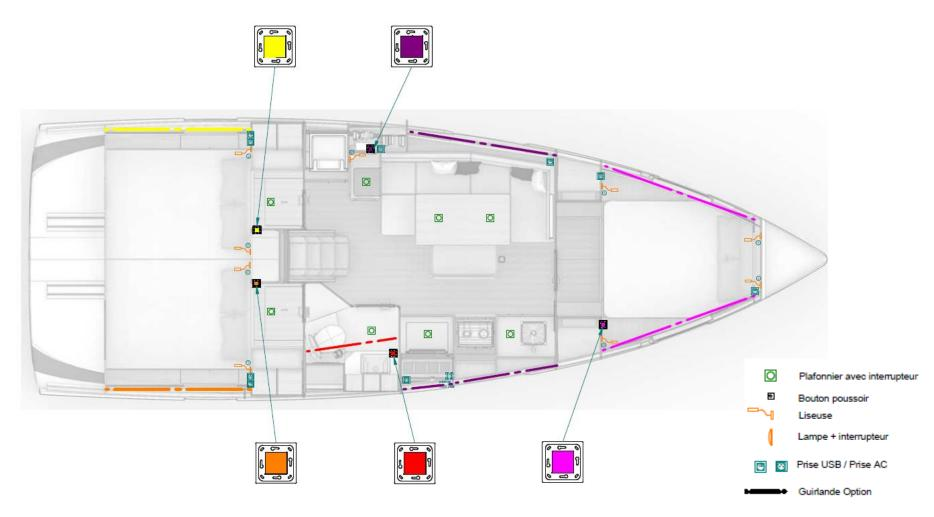


## Technical equipments location





### **Electricity location**









### Heating system



5 500W Boiler - option



! Heating not compatible with air conditioning

E





# Air conditioning





